### 1N746A-1N759A





#### Features:

- High reliability.
- · Very sharp reverse characteristic.
- Zener voltage 3.3V to 12V.
- V<sub>7</sub>-tolerance ±5%.

#### **Applications:**

Voltage stabilization

#### Absolute Maximum Ratings $T_i = 25^{\circ}C$

Parameter	Test Conditions	Symbol	Value	Unit
Power dissipation	T <sub>amb</sub> ≤ 75°C	P <sub>v</sub>	500	mW
Z-current	-	I <sub>z</sub>	$P_v/V_z$	mA
Junction temperature	-	T <sub>j</sub>	200	°C
Storage temperature range	-	T <sub>stg</sub>	-65 to +200	C

#### Maximum Thermal Resistance T<sub>i</sub> = 25°C

Parameter	Test Conditions	Symbol	Value	Unit
Junction ambient	I = 9.5mm (3/8 inches) T <sub>L</sub> = constant	$R_{thJA}$	300	K/W

Stresses exceeding maximum ratings may damage the device. Maximum ratings are stress ratings only. Functional operation above the recommended operating conditions is not implied. Extended exposure to stresses above the recommended operating conditions may affect device reliability.

#### Electrical Characteristics $T_i = 25^{\circ}C$

Parameter	Test Conditions	Symbol	Maximum	Unit
Forward voltage	I <sub>F</sub> = 200mA	$V_{F}$	1.5	V







#### **Specification Table**

Description	V <sub>Znom</sub> 1)	I <sub>ZT</sub> for Z <sub>ZT</sub>		I <sub>R</sub> at V <sub>R</sub>		I <sub>ZM</sub> <sup>2)</sup>	Part Number					
Description	V	mA	Ω	μА	v	mA	Part Number					
Zener Diode	3.3			28							110	1N746A
Zener Diode	3.6		24	10		100	1N747A					
Zener Diode	3.9		23					95	1N748A			
Zener Diode	4.3		22		2 1 1	85	1N749A					
Zener Diode	4.7		19	2		75	1N750A					
Zener Diode	5.1		17	- 1		70	1N751A					
Zener Diode	5.6	00	11			65	1N752A					
Zener Diode	6.2	20	7			60	1N753A					
Zener Diode	6.8		5					55	1N754A			
Zener Diode	7.5		6				50	1N755A				
Zener Diode	8.2		8	0.1			45	1N756A				
Zener Diode	9.1		10				40	1N757A				
Zener Diode	10		17			35	1N758A					
Zener Diode	12		30			30	1N759A					

#### 1) Tolerance and voltage designation (V<sub>z</sub>)

The type numbers shown have a standard tolerance of  $\pm 5\%$  on the nominal zener voltage, C for  $\pm 2\%$ , D for  $\pm 1\%$ .

#### 2) Maximum zener current ratings (I<sub>ZM</sub>)

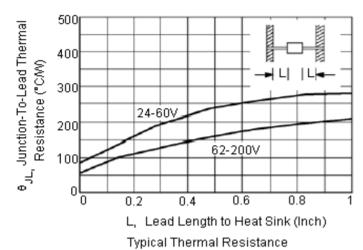
Maximum zener current ratings are based on maximum zener voltage of the individual units and JEDEC 250 mW rating.

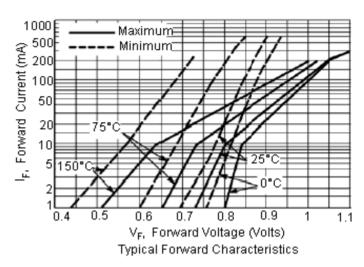


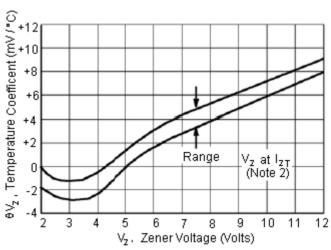
#### 1N746A-1N759A

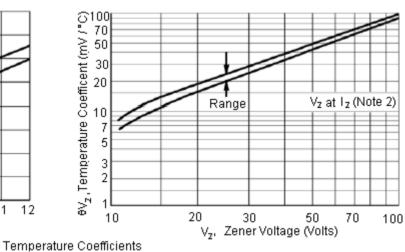


#### Characteristics (T<sub>i</sub> = 25°C unless otherwise specified)

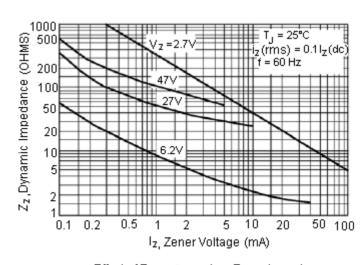


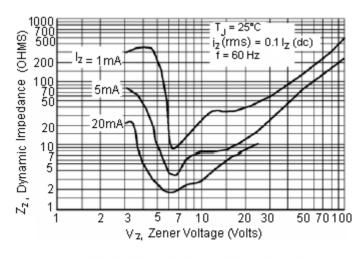






(-55°C to +150°C temperature range; 90% of the units are in the ranges indicated.)





Effect of Zener Current on Zener Impedance

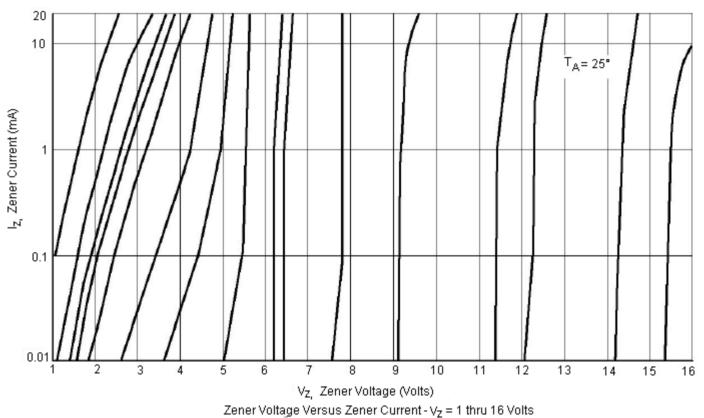
Effect of Zener Voltage on Zener Impedance



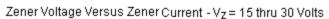


## Zener Diode 1N746A-1N759A





 $T_A = 25^\circ$ Iz, Zener Current (mA) 0.1 0.01 Vz, Zener Voltage (Volts)

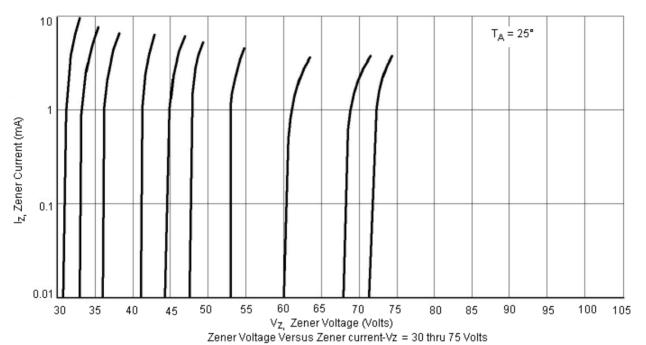


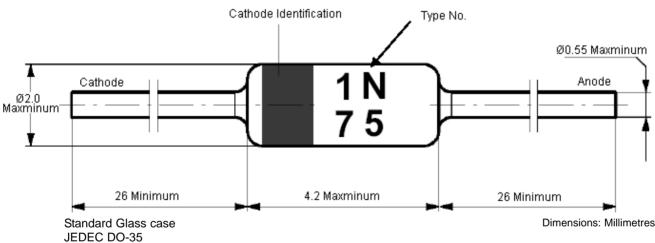





#### 1N746A-1N759A







#### **Marking**



Important Notice: This data sheet and its contents (the "Information") belong to the members of the Premier Farnell group of companies (the "Group") or are licensed to it. No licence is granted for the use of it other than for information purposes in connection with the products to which it relates. No licence of any intellectual property rights is granted. The Information is subject to change without notice and replaces all data sheets previously supplied. The Information supplied is believed to be accurate but the Group assumes no responsibility for its accuracy or completeness, any error in or omission from it or for any use made of it. Users of this data sheet should check for themselves the Information and the suitability of the products for their purpose and not make any assumptions based on information included or omitted. Liability for loss or damage resulting from any reliance on the Information or use of it (including liability resulting from negligence or where the Group was aware of the possibility of such loss or damage arising) is excluded. This will not operate to limit or restrict the Group's liability for death or personal injury resulting from its negligence. Multicomp is the registered trademark of the Group. © Premier Farnell plc 2011.

